
SANOS 6636

66" x 36" x 24" (FREESTANDING)

The name Balneo evokes the art of bathing. For BainUltra, a bath is an important ritual, part of a lifestyle that encourages you to slow down and take time for yourself.



PRODUCT NO.

WarmTouchShell® BWTS

2nd WarmTouchShell® BWTS2

DOT control

MODEL	тми	TUB
Flat deck	BBSLOFN0T-XX	BBSLOFN0N-XX
Rolled deck	BBSLOFP0T-XX	BBSLOFP0N-XX
THERMOMASSEUR (T Hydro-thermo massag	\$	
Jets	38	
1 heated backrest	Included	
MiaPlus [®] Control*	Included	
BU-Touch Control Application Geysair®		Included
		Included
AromaCloud [®] ** BAROMAC		\$
Illuzio Chromatherapy BCHRO6		\$
2 nd heated backrest (WTS-1 zone) BSHB		\$
TUB Soaker		\$
AromaCloud [®] ** BAROMAC		\$
Illuzio Chromatherapy BCHRO6		\$

OPTIONS (UPCHARGE APPLICABLE)		
FOR AIR SUPPLY ONLY		
Decorative pipe (1 1/2" x 6")	\$	
Decorative pipe (1 1/2" x 24")	\$	
Elbow (45°)	\$	
Elbow (90°)	\$	
WASTE & OVERFLOW D13 (exposed) BOVERD13-XX		
Chrome 07	\$	
Brushed Nickel 09, Polished Nickel 10, Oil-rubbed Bronze 11 Unplated 00	\$	

Don't forget to indicate flat or rolled deck.

\$

* For TMU, control must be wall-mounted. Faucets must be freestanding or wall-mounted. ** The AromaCloud® is built into the deck (factory installed).

TOTAL PRICE

FEATURES					
Installation	n type			F	reestanding
No. of bath	ners	* *	Imp. gallo	ns	40
US gallons		48			
STANDAR	D COLOR				
White 01	Biscuit 02				Included

\$

\$

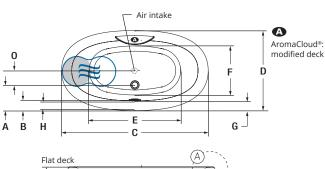
Included with therapy

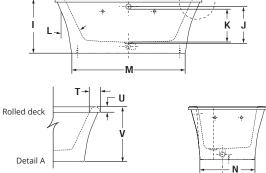


SANOS 6636 (FREESTANDING)

INSTALLATION

Available with flat or rolled deck.









LETTER	DESCRIPTION	MEASURE
Α	Outside edge to center drain	11 1/2"
в	Outside edge to overflow	4 5/8"
с	Total length	66"
D	Total width	36"
E	Bathing well length	42 3/8"
F	Bathing well width	22 1/4"
G	Deck width	4 1/4"
н	Flat surface width	3"
I	Height from bottom of bath to top deck	24 1/2"
J	Height from drain to center of overflow	16 5/8"
к	Maximum water level	14 7/8"
L	Slope of backrest	25°
м	Base length	50 7/8"
N	Base width	24 7/8"
0	Center drain to center air intake	3 1/4"
т	Rolled deck width	4 3/4"
U	Height from bottom of lip to top deck	2 1/2"
v	Height from bottom of bath to top deck	25 1/2"

AromaCloud[®] position Indicates heated backrest (TMU) Indicates WarmTouchShell® position (TUB)

TECHNICAL SPECIFICATIONS

pump must be at least 18" x 22". Standard connection is 20 A. 120 V, 60 hz , dedicated pund-Fault Circuit Interrupter (GFCI). For any additional option, a second line is 120 V, 60 hz , dedicated line with a GFCI. Air vent necessary: 2" x 4" minimum.	
The GEYSAIR must always be accessible and connected to the hot water supply (provide access) Faucets must be freestanding or wall-mounted. The tribine must be remotely installed. There is a height difference for the rolled deck (see Detail A). TMU: Control must be wall-mounted. TUB: Dot controls are located on either sides of the AromaCloud®.	
)	

L Air intake

Cutting template	# 90000055
Approx. shipping weight	240 lbs
Turbine power	550 W
Air heater	600 W
WARRANTY	
Controls-LED-Geysair*	5 years
Bath & turbine*	20 years
* Some restrictions apply www.baipult	ra com/warranty

provincial/state and local building codes and regulations (www.bainultra.com/documentation/documentation).

Cutting template	# 90000055
Approx. shipping weight	240 lbs
Turbine power	550 W
Air heater	600 W
WARRANTY	
Controls-LED-Geysair*	5 years
Bath & turbine*	20 years
* Come restrictions apply I your baingt	ra com (marranti

Some restrictions apply | www.bainultra.com/warranty



The specifications shown indicate the outer edge dimension and the inside bathing capacity dimension measured at air jets' height. The manufacturer accepts a 1/4" [0.64 cm] variance. There are variations on each product and specifications are subject to change as we improve upon our product as required. The dimensions needed for site preparation and structure building will differ. BainUltra[®] assumes no responsibility for preparatory work done prior to the product being on site.